COMPACT ISLAND indoor Design: Estel R&D



Product: COMPACT ISLAND INDOOR

It is a compact monobloc that brings together all the kitchen functions (195x70xH90).

The sliding worktop allows to access the washing and cooking area, becoming also a useful breakfast table.

TECHNICAL FEATURES

Bases: the storage units structure in the INDOOR version is in Melamine finish. Fronts, side panels and backs can be in Melamine, Lacquered or Veneer finish.

The worktop is equipped with built-in stainless Steel sink and foldable mixer, cookers with one or two burners, and BBQ... The compact oven, the micro fridge drawer and eco-Drawer cabinet can be housed inside the base storage units.

Sliding top: the structure of the sliding top is in powder coated metal or Luxury metal finish, with ceramic worktop.



FINISHES

Bases with storage units:

Melamine: UE White, Silver, Titanio, Delavè, Comfort, White Snow, Magnolia, Oak 2017, Eucalyptus, White Colour Fir.

Fronts, side panels and backs:

Melamine: see finishes for bases.

Sable lacquered, available in different sample collection colours.

Colours

Veneer: Magnolia, White Colour Fir, Nuvola stained Oak, Natural Oak 2016, American Wlnut, Eucalyptus, Wengè,

Zebrano Brown, Ebano.

Sliding top:

Structure:

Powder coated metal: glossy or matt White Snow, glossy UE White, glossy Silver, matt Titanio, matt Green Black, matt Brown, matt Carbon Glacè, glossy Alfa Red.

Luxury metal: Chromed, glossy Nickel Black, matt Bronze, matt Brass, matt Antique Brass, Pewter Quarz, Brunished Cobalt.

Sliding top in ceramic: Calacatta Soft, Calacatta Glossy, Statuario Soft, Statuario Glossy, Walks 1.0 White, Walks 1.0 Gray, Le Roche Ecrù, Ardoise Ecrù, Ardoise Noir, Nero Marquinia, Le Roche Grey, Industrial Ivory, Industrial Plomb.

Technical details.

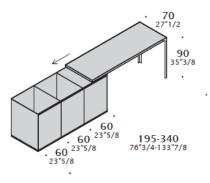


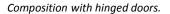


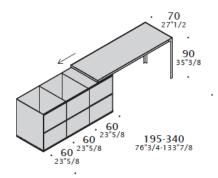
COMPACT ISLAND indoor Design: Estel R&D

ESTEL ////

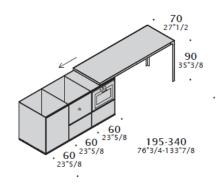
DIMENSIONS







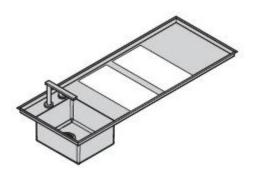
Composition with drawer cabinets.



Composition with micro refrigerator drawer.

TOPS ACCESSORIES

For appliances see specific price list.



Top with two W30 (11"3/4) holes. W 180 (70"7/8) D 70 (27"1/2)



2 zones induction cooker.



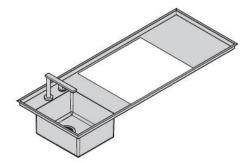
2 gas burners cooker.



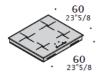
Barbeque



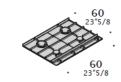
Teppanyaki



Top with one W60 (23"5/8) hole. W 180 (70"7/8) D 70 (27"1/2)



4 zones induction cooker.



4 gas burners cooker.



APPLIANCES FOR INDOOR BASES

In stainless Steel. Dimensions 46 (18"1/8) x 60 (23"5/8) x 60 (23"5/8).



Built-in combi-microwave oven.



Built-in compact combi-microwave oven.



Fridge with drawer (LT 50).

ACCESSORIES FOR BASES

Dustbin set for drawer cabinets W60 (23"5/8)



Dustbin set for hinged door.



21 LT



10 + 10 LT



10 + 10 + 16 LT



16 + 21 LT

COMPACT ISLAND outdoor Design: Estel R&D



Product: COMPACT ISLAND OUTDOOR

It is a compact monobloc that brings together all the kitchen functions (195x70xH90). The sliding worktop allows to access the washing and cooking area, becoming also a useful breakfast table. The OUTDOOR version features suitable finishes and materials for an "open air environment".

TECHNICAL FEATURES

Bases: in the OUTDOOR version, the single block is 100% stainless steel with coated or Acciaio Corten finish. Sunk-in stainless steel sink and foldable mixer, cookers with one or two burners, and BBQ...The base storage units do not include housings for appliances.

Sliding top: the structure of the sliding top is in powder coated metal with ceramic top.

FINISHES

Base storage units:

Powder coated metal: matt or glossy White Snow, glossy UE White, glossy Silver, matt Titanio, matt Green Black, matt Brown, matt Carbon Glacè, glossy Alfa Red.

Acciaio Corten.

Sliding top:

Structure:

Powder coated metal: see finishes for bases.

Luxury metal: Chromed, glossy Nickel Black, matt Bronze, matt Brass, matt Antique Brass, Pewter Quarz, Brunished Cobalt.

Ceramic sliding top: Calacatta Soft, Calacatta Glossy, Statuario Soft, Statuario Glossy, Walks 1.0 White, Walks 1.0 Gray, Le Roche Ecrù, Ardoise Ecrù, Ardoise Noir, Nero Marquinia, Le Roche Grey, Industrial Ivory, Industrial Plomb.

Place this product outdoors must be carefully evaluated, in order to avoid the inconvenience of variations in the physical and mechanical characteristics due to the exposure to atmospheric agents.



Top detail.



ACCESSORIES FOR BASES

Dustbin set for drawer cabinets W60 (23"5/8).



Dustbin Set for hinged door.







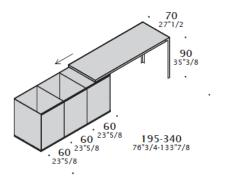


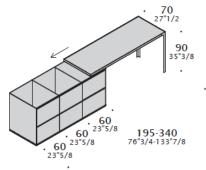
21 LT

10 + 10 LT 16 + 21 LT



DIMENSIONS



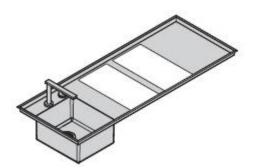


Composition with hinged doors.

Composition with drawer cabinets.

ACCESSORIES FOR TOP

For appliances, see specific price list.



Top in steel with two W30 (11"3/4) holes. W 180 (70"7/8) D 70 (27"1/2)



2 zones induction cooker.



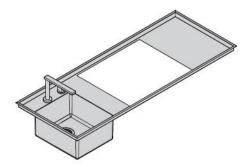
2 gas burners cooker.



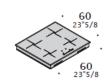
Barbeque



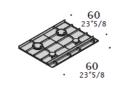
Teppanyaki



Top with one W60 (23"5/8) hole. W 180 (70"7/8) D 70 (27"1/2)



4 zones induction cooker.



4 gas burners cooker.